### Product

- Aleo shower or bath mixer 40mm
- Aleo shower and bath mixer with diverter 40mm

**Kohler Code** 97280A-CP 97281A-CP



## **Included Components**

- In wall valve
- Trim kit

#### **Features**

- Diverter version allows water to be delivered through a bath spout or shower.
- Polished chrome
- Metal construction
- 40mm ceramic disc valve
- Suitable for mains pressure
- KOHLER finishes resist tarnishing and corrosion

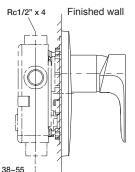
## **Related Products**

Aleo tapware

## **Technical Details**

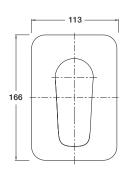
Front View (No Diverter)

113

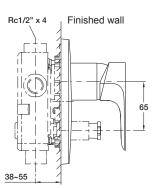


Side View (No Diverter)

Front View (With Diverter)



Side View (With Diverter)



# **Installation Notes:**

- Rc1/2" female inlets and outlets.
- Non-diverter version includes an Rc1/2" male plug.
- Optimum working pressure 300-500 kPa.
- Maximum hydrostatic pressure 800 kPa (This pressure may be exceeded only under test conditions).
- Maximum temperature 80°C.
- Where normal working pressure exceeds the maximum, pressure limiting valves should be installed.
- For optimum installation it is important that the valve is installed plumb on both horizontal and vertical planes.
- Inline filters should be used to protect tapware from debris that may be present within the plumbing.

